

## Self-Priming Centrifugal Pumps

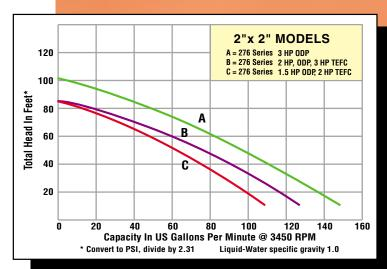
- > 300 Series Investment Cast Stainless Steel Construction with Viton® Seals; Maximum Temperature 200° F
- ➤ Cast Iron Construction with Buna-N Seals; Maximum Temperature 180° F
- > Optional Silicon Carbide Seals Available
- > 1-1/2" and 2" NPT Port Sizes
- > Self-Priming up to 20 Ft.
- Maximum Working Pressure 75 PSI
- ➤ Maximum Flow 150 GPM
- > Maximum Head 102 Ft. (44 PSI)
- > Dual Volute Design
- Self-cleaning, Clog Resistant Impeller
- > Built In Check Valve
- Available with Open Drip Proof (ODP) or Totally Enclosed Fan Cooled (TEFC) Motors
- > 1/2 to 3 HP 56J Single and Three Phase, 3450 RPM Motors

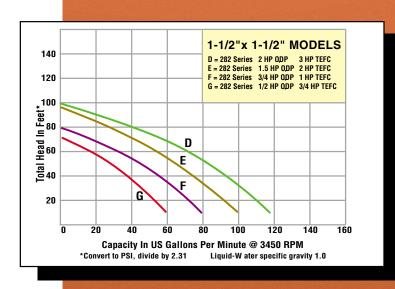
This line of AMT Self-priming Centrifugal pumps is designed for Industrial and Commercial applications requiring high volume liquid transfer, waste water drainage and processing. These pumps feature self-cleaning clog resistant impeller capable of handling up to 3/8" diameter semi-solids. Built in flapper/check valves enable consistent self-priming to 20 ft. Dual volute design reduces radial load on motor. Stainless Steel models are especially effective in applications where rust and/or corrosion can develop in systems and also are highly resistant to erosion and chemicals. Cast Iron models offer durability, high quality and value that continue to set the standard in the industry.

AMT Centrifugal pumps are reliable, cost effective and low maintenance. Many are readily available "Off-the-Shelf" for fast 24 hour shipment. For use with non-flammable liquids compatible with pump component materials.

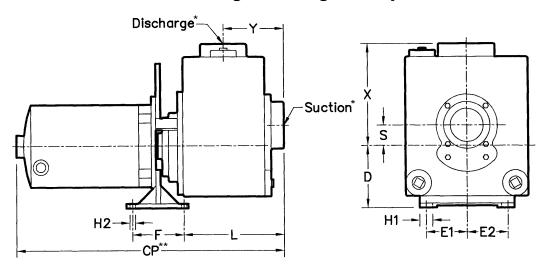
Viton® is a registered trademark of E.I. DuPont







## **Self-Priming Centrifugal Pumps**



## **Pump Dimensional & Specification Chart**

Tump Emonorate & opportunity																						
Cast Iron Models	Curve	Stainless Models	НР	PH	ENC	Voltage @ 60 Hz+	Full Load Amps	SUC*	DIS*	CP**	D	E1	E2	F	H1	H2	L	s	х	γ	Cast Iron Ship Wt	Stainless Ship Wt
2827-95	G	2827-98	1/2	1	ODP	115/230	10/5	1-1/2"	1-1/2"	16.9	4.5	2.2	2.2	3.0	0.5	0.7	5.4	0.9	5.1	3.5	47 Lbs.	50 Lbs.
282J-95	G	282J-98	1/2	3	ODP	230/460	4/2	1-1/2"	1-1/2"	17.4	4.5	2.2	2.2	3.0	0.5	0.7	5.4	0.9	5.1	3.5	51 Lbs.	53 Lbs.
2825-95	F	2825-98	3/4	1	0DP	115/230	13/7	1-1/2"	1-1/2"	17.6	4.5	2.2	2.2	3.0	0.5	0.7	5.4	0.9	5.1	3.5	50 Lbs.	53 Lbs.
2826-95	F	2826-98	3/4	3	ODP	230/460	4/2	1-1/2"	1-1/2"	17.8	4.5	2.2	2.2	3.0	0.5	0.7	5.4	0.9	5.1	3.5	50 Lbs.	53 Lbs.
282D-95	G	282D-98	3/4	1	TEFC	115/230	9/5	1-1/2"	1-1/2"	19.0	4.5	2.2	2.2	3.0	0.5	0.7	5.4	0.9	5.1	3.5	52 Lbs.	55 Lbs.
282F-95	G	282F-98	3/4	3	TEFC	230/460	3/2	1-1/2"	1-1/2"	18.4	4.5	2.2	2.2	3.0	0.5	0.7	5.4	0.9	5.1	3.5	49 Lbs.	52 Lbs.
282C-95	F	282C-98	1	1	TEFC	115/230	12/6	1-1/2"	1-1/2"	19.4	4.5	2.2	2.2	3.0	0.5	0.7	5.4	0.9	5.1	3.5	55 Lbs.	58 Lbs.
282K-95	F	282K-98	1	3	TEFC	230/460	4/2	1-1/2"	1-1/2"	19.0	4.5	2.2	2.2	3.0	0.5	0.7	5.4	0.9	5.1	3.5	51 Lbs.	54 Lbs.
2821-95	E	2821-98	1-1/2	1	ODP	115/230	22/11	1-1/2"	1-1/2"	16.8	4.5	2.2	2.2	3.0	0.5	0.7	5.4	0.9	5.1	3.5	62 Lbs.	65 Lbs.
2822-95	E	2822-98	1-1/2	3	ODP	230/460	7/4	1-1/2"	1-1/2"	16.6	4.5	2.2	2.2	3.0	0.5	0.7	5.4	0.9	5.1	3.5	58 Lbs.	61 Lbs.
2828-95	D	2828-98	2	1	ODP	115/230	28/14	1-1/2"	1-1/2"	17.6	4.5	2.2	2.2	3.0	0.5	0.7	5.4	0.9	5.1	3.5	69 Lbs.	72 Lbs.
282L-95	D	282L-98	2	3	ODP	230/460	7/4	1-1/2"	1-1/2"	17.7	4.5	2.2	2.2	3.0	0.5	0.7	5.4	0.9	5.1	3.5	68 Lbs.	71 Lbs.
282A-95	E	282A-98	2	1	TEFC	115/230	22/11	1-1/2"	1-1/2"	19.2	4.5	2.2	2.2	3.0	0.5	0.7	5.4	0.9	5.1	3.5	74 Lbs.	77 Lbs.
282B-95	E	282B-98	2	3	TEFC	230/460	6/3	1-1/2"	1-1/2"	18.0	4.5	2.2	2.2	3.0	0.5	0.7	5.4	0.9	5.1	3.5	69 Lbs.	71 Lbs.
282E-95	D	282E-98	3	1	TEFC	230	16	1-1/2"	1-1/2"	20.0	4.5	2.2	2.2	3.0	0.5	0.7	5.4	0.9	5.1	3.5	80 Lbs.	83 Lbs.
282M-95	D	282M-98	3	3	TEFC	230/460	8/4	1-1/2"	1-1/2"	20.8	4.5	2.2	2.2	3.0	0.5	0.7	5.4	0.9	5.1	3.5	80 Lbs.	83 Lbs.
2762-95	С	2762-98	1-1/2	1	ODP	115/230	17/9	2"	2"	18.4	4.5	2.2	2.2	3.0	0.5	0.7	6.7	1.2	6.7	4.4	68 Lbs.	72 Lbs.
2764-95	С	2764-98	1-1/2	3	ODP	230/460	7/4	2"	2"	18.6	4.5	2.2	2.2	3.0	0.5	0.7	6.7	1.2	6.7	4.4	69 Lbs.	73 Lbs.
2761-95	В	2761-98	2	1	ODP	115/230	28/14	2"	2"	19.1	4.5	2.2	2.2	3.0	0.5	0.7	6.7	1.2	6.7	4.4	74 Lbs.	78 Lbs.
276B-95	С	276B-98	2	1	TEFC	115/230	22/11	2"	2"	20.7	4.5	2.2	2.2	3.0	0.5	0.7	6.7	1.2	6.7	4.4	79 Lbs.	83 Lbs.
2763-95	В	2763-98	2	3	ODP	230/460	7/4	2"	2"	19.1	4.5	2.2	2.2	3.0	0.5	0.7	6.7	1.2	6.7	4.4	67 Lbs.	71 Lbs.
276D-95	С	276D-98	2	3	TEFC	230/460	6/3	2"	2"	19.4	4.5	2.2	2.2	3.0	0.5	0.7	6.7	1.2	6.7	4.4	68 Lbs.	72 Lbs.
2767-95	Α	2767-98	3	1	ODP	230	18	2"	2"	20.2	4.5	2.2	2.2	3.0	0.5	0.7	6.7	1.2	6.7	4.4	76 Lbs.	79 Lbs.
276A-95	В	276A-98	3	1	TEFC	230	16	2"	2"	21.4	4.5	2.2	2.2	3.0	0.5	0.7	6.7	1.2	6.7	4.4	79 Lbs.	83 Lbs.
2766-95	Α	2766-98	3	3	ODP	230/460	9/5	2"	2"	19.9	4.5	2.2	2.2	3.0	0.5	0.7	6.7	1.2	6.7	4.4	74 Lbs.	78 Lbs.
276C-95	В	276C-98	3	3	TEFC	230/460	8/4	2"	2"	20.9	4.5	2.2	2.2	3.0	0.5	0.7	6.7	1.2	6.7	4.4	76 Lbs.	80 Lbs.

- (\*) Standard NPT (female) pipe thread.
- (\*\*) This dimension may vary due to motor manufacturer's specifications.
- (+) 3-Phase motors can also operate on 50 Hz. (This will change Full Load Amps, Service Factor, RPM and Priming Capabilities)

NOTE: Dimensions have a tolerance of ±1/8".

**NOTE:** Electric supply for ALL motors must be within  $\pm 10\%$  of nameplate voltage rating (Ex. 230V  $\pm 10\% = 207$  to 253)



## **Standard Features**

- ➤ 300 Series Investment Cast Stainless Steel Construction with Viton® seals, Max. Temperature 200° F
- Cast Iron Construction with Buna-N seals, Max. Temperature 180° F
- ➤ Dual Volute Design
- ➤ Handles 3/8" Diameter Semi-solids
- ➤ Self-cleaning, Clog Resistant Impeller
- ➤ Built in Flapper/Check Valve

- ➤ Steel Base and Handle
- ➤ "Off-the-Shelf" Availability for Many Models
- ➤ Nema 56J Motors with Stainless Steel Shafts
- ➤ Available in ODP or TEFC, Single or Three Phase
- > Self-primes to 20 Ft.

Viton® is a registered trademark of E.I. DuPont

See price book page 19

The Gorman-Rupp Company reserves the right to discontinue any model or change specifications at any time without incurring any obligation.

CP55-56/0706

Springer Pumps, LLC Telford, PA 18969

56

Tel: 866-777-6060 / Int'l: 215-949-2900 Fax: 866-777-6383 / Int'l: 215-721-1296